Masoneilan™ 74000 Series





Table of Contents

Features2	General Data4
High Performance Materials2	74000 Series Specifications5
74000 Series Heavy Oil Valve2	74000 Series Materials 6-9
Numbering System3	74000 Series Dimensions10

Features

Masoneilan™ 74000 Series erosion resistant valves are designed for special applications such as hydrocarbon service involving severe operating conditions where high temperatures and/or high pressures, high pressure drops, severe coking conditions, erosive fluid particles, and flashing liquids are encountered. They are particularly adapted to pressure or level control systems and emergency blowdown or dropout service.

The inner body contours are streamlined to give maximum throat efficiency and freedom from erosion and to eliminate pockets causing flow reversal and eddy currents.

Provision is made for the introduction of a flushing medium which may be necessary when passing fluids containing solid particles, or to prevent coke formation in refinery service at extremely high temperatures.

The direct actuator is used air-to-push-down action and the reverse actuator for air-to-push-up action. Direct or reverse actuator can be used, depending on action desired.

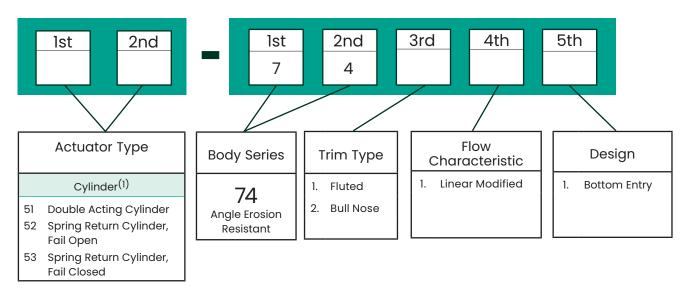
High Performance Materials

Materials of construction have been selected for high performance and long life.

Heavy Oil Valve

The Masoneilan 74000 series control valve is designed to properly handle the difficult service associated with resid hydroprocessing of heavy oils. Such applications commonly include high temperatures, high pressures, erosive particulate and multi-phase flow. The 74000 series is designed as the superior solution for these application difficulties.

Numbering System



^{1.} Piston actuator preferred solution for stability purpose.

74000 Series Control Valve

Rugged Design

The 74000 Series control valve is designed with rugged top guiding to resist vibration associated with high pressure letdown or multi-phase service. Designs featuring Masoneilan's axial flow fluted plug provide additional lower guiding for added stability and vibration resistance. High thrust and high stiffness actuation further extends service life in difficult applications.

Hardened Trim

The 74000 Series is designed for severely erosive applications and thus requires specialty materials to provide high hardness on critical surfaces. Trim components include application-specific materials including tungsten carbide on moving components and ceramics on stationary components.

Options

- Fluted plug for improved control
- Dual guiding for added stability
- · Flushing connection to prevent coking

Typical Applications

- Resid Hydroprocessing
- Extremely Erosive Hydrocarbons

General Data

Flow

Direction Flow-To-Close (FTC)

Body

Type: Angle Body

Sizes: 1" to 12" (DN 25 to 300)

with expanded outlets

(see following Specification Table)

Ratings: ASME Class 600 and ASME Class 2500

End

Connections: Flanged or Hubs

Bonnet Type Integral

Construction

Type Two-piece body

(see page 9 tables)

Materials

Body: 347 Stainless Steel

Trim: Inconel 718, Ceramic &

Tungsten Carbide (See Materials Table)

Trim

Plug type: Bull Nose: Top Guided

Fluted: Top and Bottom Guided

Trim size: Full capacity

Reduced capacity

Seat leakage: Class IV (standard)

Cv Ratio: 50:1

Flow

Characteristic: Modified Linear

Actuator

Mounting: Direct mount

Type: Double-acting cylinder

Spring return cylinder

74000 Series Specifications

Rating Pressure Class 2500

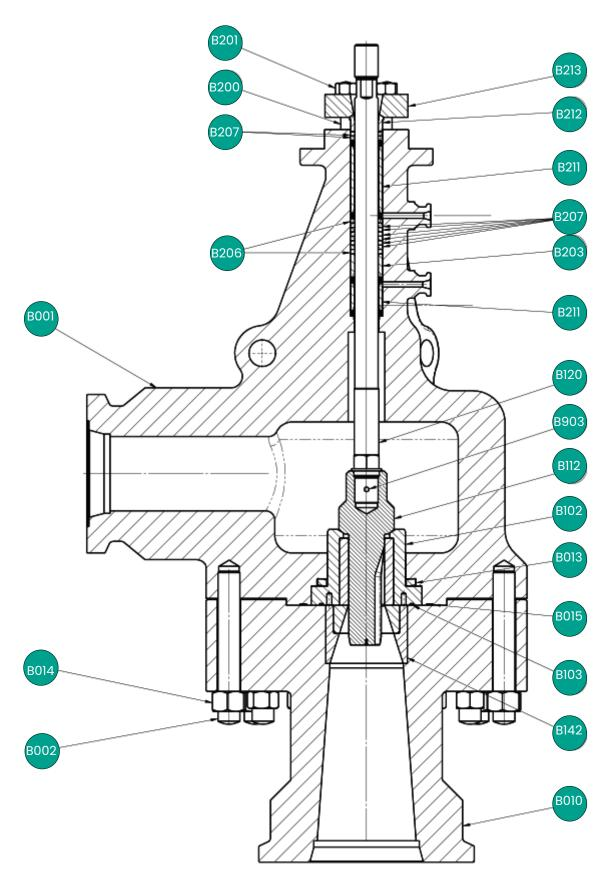
Size	Trim	Size	Rating	End Connection	Trim Fluted	Trim Bull Nose
Inlet (in)	Inch	Outlet (in)	Pressure Class		Cv	Cv
2	2	3			7	18
3	2 Reduced	4		нив/ктл	12	18
3	2	4			22	30
4	3	6	CL2500		35	40
6	4 Reduced	8			55	65
6	4	8			95	120
8	6 Reduced	10			95	120
8	6	10			155	215
10	8	12			260	340

Rating Pressure Class 600

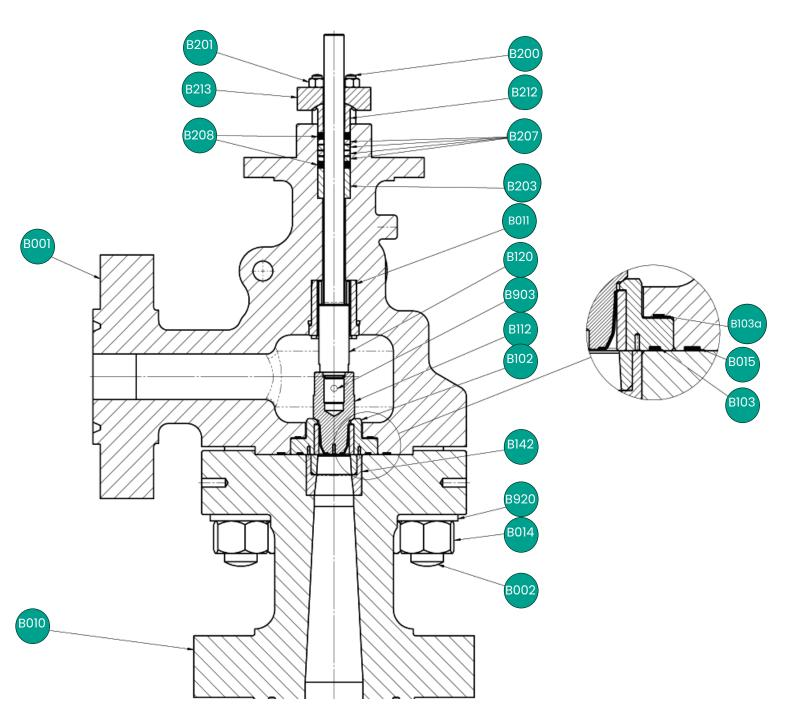
Size	Trim	Size	Rating	End	Trim A Fluted	Trim B Bull Nose
Inlet (in)	Inch	Outlet (in)	Pressure Class	Connection	Cv	Cv
4	4 Reduced	6		RF/RTJ	55	65
4	4	6			95	120
6	6 Reduced	8			95	120
6	6	8	CL600		155	215
6	8	8			260	340
8	10 Reduced	10			400	560
8	10	10			530	730

^{1.} Outlet Size is always larger than inlet size to allow for fluid vaporization.

74000 Series Materials



74000 Series with fluted trim, hubbed ends, and flashing and leak off connections



74000 Series with bull nose trim and RTJ flanged ends

74000 Series Materials

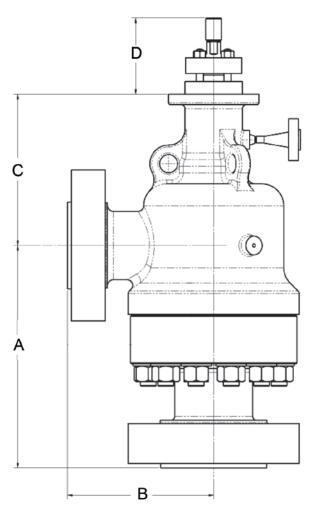
TAG	VALVE BODY S/A PART DESCRIPTION	TAG	VALVE BODY S/A PART DESCRIPTION
B001	VALVE BODY	B015	BODY GASKET
В707	LEAK OFF FLANGE	В010	LOWER FLANGE
В707	FLUSHING FLANGE	B014	BODY NUT
B711	GASKET BODY CONNECTION	B002	BODY STUD
В119	PLUG/STEM S/A	B920	BODY NUT FLAT WASHER (For CL2500)
B112	FLUTED OR BULL NOSE PLUG	B203	UPPER GUIDE BUSHING
B120	PLUG STEM	B011	BULL NOSE GUIDE
B903	PLUG PIN	B211	PACKING/PURGING SPACER
B103	SEAT RING GASKET	B207	PACKING RING
B103a	SEAT RING UPPER GASKET (FOR TRIM ≤ 2")	B208	ANTI EXTRUSION RING
B013	CONICAL SPRING (FOR TRIM >2")	B212	PACKING FOLLOWER
B102	SEAT RING S/A	B213	PACKING FLANGE
B102a	SEAT RING HOUSING	B200	PACKING STUD
B102b	SEAT RING INSERT	B201	PACKING NUT
B142a	VENTURI HOUSING	B714	DISC SPRING
B142b	VENTURI INSERT		

Valve Body Construction: CF8C (347) Stainless Steel

74000 347 Stainless Steel Construction is PED compliant and NACE MR 01-03 and MR 01-75 2002 and before.

Ref.	Temparature Range -29 [-20	
No.	Description	Standard Materials
	VALVE BODY S/A	GENERAL SUB-ASSEMBLIES
B001	VALVE BODY	ASTM A351 GRADE CF8C
в030	LEAK OFF FLANGE	ASTM A182 GRADE F347
B031	FLUSHING FLANGE	ASTM A182 GRADE F347
B112	FLUTED OR BULL NOSE PLUG	ASTM B637 GRADE NO7718 Tungsten Carbide Hard Facing
B112	BULL NOSE PLUG	STELLITE 6B (UNS R30016) + TUNGSTEN CARBIDE
B120	PLUG STEM	ASTM B637 GRADE NO7718
B903	PLUG PIN	ASTM B637 GRADE NO7718
B103	SEAT RING GASKET	316L ST ST SPIRAL W/ GASKET + GRAPHITE FILLER
B103a	SEAT RING UPPER GASKET (FOR TRIM ≤ 3")	316L ST ST SPIRAL W/ GASKET + GRAPHITE FILLER
B013	CONICAL SPRING (FOR TRIM >3")	INCONEL X-750
B102a	SEAT RING HOUSING	ASTM B637 GRADE NO7718
B102b	SEAT RING INSERT	CERAMIC
B142a	VENTURI HOUSING	ASTM B637 GRADE NO7718
B142b	VENTURI INSERT	CERAMIC
B015	BODY GASKET	316L ST ST SPIRAL W/ GASKET + GRAPHITE FILLER
B010	LOWER FLANGE	ASTM A351 GRADE CF8C
B014	BODY NUT	ASTM A194 Grade 8 (NACE NON EXPOSED) ASTM A194 Grade 8A (NACE EXPOSED)
B002	BODY STUD	ASTM A453 Grade 660
B920	BODY NUT FLAT WASHER (For CL2500)	SOLUTION ANNEALED 316L STAINLESS STEEL
B203	UPPER GUIDE BUSHING	STELLITE NO.6 OR EQUIVALENT
B203a	BULL NOSE GUIDE	HARDFACING STELLITE NO.6 ON SOLUTION ANNEALED 347H STAINLESS STEEL
B211	PACKING/PURGING SPACER	SOLUTION ANNEALED 347 STAINLESS STEEL
B207	PACKING RING	EXFOLIATED GRAPHITE
B208	ANTI EXTRUSION RING	EXFOLIATED GRAPHITE
B212	PACKING FOLLOWER	SOLUTION ANNEALED 316L STAINLESS STEEL
B213	PACKING FLANGE	SOLUTION ANNEALED 316L STAINLESS STEEL
B200	PACKING STUD	ASTM A193 Grade B8 Class 2 (NACE NON EXPOSED) ASTM A193 GR B7M, ELECTROLESS NICKEL PLATING (NACE EXPOSED)
B201	PACKING NUT	ASTM A194 Grade 8 (NACE NON EXPOSED) ASTM A194 Grade 2HM, Electroless Nickel Plating (NACE EXPOSED)
B714	DISC SPRING	ASTM B637 ALLOY N07718
B704	FLOW ARROW	AUSTENITIC STAINLESS STEEL
в703	SERIAL PLATE	GENERAL SERVICE ANNEALED 316L STAINLESS STEEL
B017	DRIVE NUT	LOW CARBON STEEL DICHROMATE ZINC PLATED
B017	SCREW BODY/ACT. YOKE	A4-80 (ISO 3506) 316L STAINLESS STEEL

74000 Series Dimensions (mm)



Valve Size	ANSI Class	End Connection	А	В	С	D	Approx. Mass [kg]
2x2x3	CL2500	RTJ	392.5	285	274.5	154	230
2x2x3	CL2500	HUB	392.5	285	274.5	154	N/A
3x2x4	CL2500	RTJ	412.5	305	274.5	154	277.5
3x2x4	CL2500	HUB	412.5	305	274.5	154	N/A
4x3x6	CL2500	RTJ	480	355	307	154	420
4x3x6	CL2500	HUB	480	355	307	154	N/A
6x4x8	CL2500	RTJ	715	470	486	208	1270
6x4x8	CL2500	HUB	715	470	486	208	N/A
8x6x10	CL2500	RTJ	847.5	610	TBD	227	TBD
8x6x10	CL2500	HUB	847.5	610	TBD	227	N/A
10x8x12	CL2500	RTJ	921	710	563	227	2796
10x8x12	CL2500	HUB	921	710	563	227	N/A

Valve Size	ANSI Class	End Connection	Α	В	С	D	Approx. Mass [kg]
4x4x6	CL600	RF or RTJ	399	295	313	154	243
6x6x8	CL600	RF or RTJ	651	388	404	157	796
6x8x8	CL600	RF or RTJ	658	388	404	157	TBD
8x10x10	CL600	RF or RTJ	674	415	463	159	951

Note: Measurements are in mm.

NOTES:

Direct Sales Office Locations

Australia

Brisbane Phone: +61-7-3001-4319

Perth

Phone: +61-8-6595-7018

Melbourne

Phone: +61-3-8807-6002

Brazi

Phone: +55-19-2104-6900

China

Phone: +86-10-5738-8888

France

Courbevoie

Phone: +33-1-4904-9000

India

Mumbai

Phone: +91-22-8354790

New Delhi

Phone: +91-11-2-6164175

Italy

Phone: +39-081-7892-111

Japan

Tokyo

Phone: +81-03-6871-9008

Korea

Phone: +82-2-2274-0748

Malaysia

Phone: +60-3-2161-03228

Mexico

Phone: +52-55-3640-5060

Russia

Veliky Novgorod Phone: +7-8162-55-7898

Moscow

Phone: +7 495-585-1276

Saudi Arabia

Phone: +966-3-341-0278

Singapore

Phone: +65-6861-6100

South Africa

Phone: +27-11-452-1550

South & Central

America and the Caribbean

Phone: +55-12-2134-1201

Spain

Phone: +34 935 877 605

United Arab Emirates

Phone: +971-4-8991-777

United Kingdom

Bracknell

Phone: +44-1344-460-500

United States

Houston, Texas

Phone: +1-713-966-3600

Find the nearest local Channel Partner in your area:

valves.bakerhughes.com/contact-us

Tech Field Support & Warranty:

Phone: +1-866-827-5378 valvesupport@bakerhughes.com

valves.bakerhughes.com

Copyright 2021 Baker Hughes Company. All rights reserved. Baker Hughes provides this information on an "as is" basis for general information purposes. Baker Hughes does not make any representation as to the accuracy or completeness of the information and makes no warranties of any kind, specific, implied or oral, to the fullest extent permissible by law, including those of merchantability and fitness for a particular purpose or use. Baker Hughes hereby disclaims any and all liability for any direct, indirect, consequential or special damages, claims for lost profits, or third party claims arising from the use of the information, whether a claim is asserted in contract, tort, or otherwise. Baker Hughes reserves the right to make changes in specifications and features shown herein, or discontinue the product described at any time without notice or obligation. Contact your Baker Hughes representative for the most current information. The Baker Hughes logo and Masoneilan are trademarks of Baker Hughes Company. Other company names and product names used in this document are the registered trademarks or trademarks of their respective owners.

